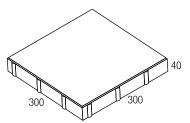


A BORAL COMPANY

MASONRY PAVER

# Autumn Blend Promenade Classic 40mm





Product Information	
Work Size (mm)	300 x 300 x 40
Dimensional Category	DPA2
CMAA Shape Category	Type C
Approximate Dry Unit Weight (kg)	7.6
Approximate No. per m <sup>2</sup>	11.1
No. Per Pack	224
Nominal Pack Weight (kg) <sup>3</sup>	1753
Breaking Load (kN) <sup>1</sup>	>5
Mean Abrasion Index (V <sub>a</sub> ) <sup>2</sup>	<12
Slip Resistance Category	P5
Cold Water Absorption (%)	<5
Coefficient of Contraction (mm/m)	<0.8
Durability Class	General Purpose
Potential to Effloresce	Slight
Liability to Lime Pitting	Nil
Solar Absorption Rating	Dark

This technical information represents average properties obtained from productions runs. If specific results are required, samples should be taken from current production runs. AS/NZS 4456 and 4586 are used as applicable. Durability classifications are based on product knowledge under local (Perth) climatic conditions. Colours are indicative only. Information subject to change without notice.

- <sup>1</sup> At 28 days
- <sup>2</sup> At 90 days
- <sup>3</sup> Includes +3% for moisture

#### Promenade Classic 40mm Masonry Paver Range
























Limestone

Morocco Pewter Steel Grey Other colours available on request Note: If you require specific or improved product specifications please contact your Sales Representative

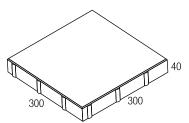
DISCLAIMER. The information presented herein is supplied in good faith and to the best of our knowledge was correct at the time of preparation. No responsibility can be accepted by Midland Brick Company Pty Ltd, its staff or its agents for any errors or omissions. Users are advised to make their own determination as to the suitability of this information in relation to their particular purposes and specific circumstances. Since the information contained in this document may be applied under conditions beyond our control, no responsibility can be accepted by Midland Brick Company Pty Ltd, its staff or its agents for any loss or damage caused by any person acting or refraining from action as a result of this information.



A BORAL COMPANY

**MASONRY PAVER** 

### Charcoal Promenade Classic 40mm





Product Information	
Work Size (mm)	300 x 300 x 40
Dimensional Category	DPA2
CMAA Shape Category	Type C
Approximate Dry Unit Weight (kg)	7.7
Approximate No. per m <sup>2</sup>	11.1
No. Per Pack	224
Nominal Pack Weight (kg) <sup>3</sup>	1777
Breaking Load (kN) <sup>1</sup>	>5
Mean Abrasion Index (V <sub>a</sub> ) <sup>2</sup>	<12
Slip Resistance Category	P5
Cold Water Absorption (%)	<5
Coefficient of Contraction (mm/m)	<0.8
Durability Class	General Purpose
Potential to Effloresce	Slight to Moderate
Liability to Lime Pitting	Nil
Solar Absorption Rating	Dark

This technical information represents average properties obtained from productions runs. If specific results are required, samples should be taken from current production runs. AS/NZS 4456 and 4586 are used as applicable. Durability classifications are based on product knowledge under local (Perth) climatic conditions. Colours are indicative only. Information subject to change without notice.

- <sup>1</sup> At 28 days
- <sup>2</sup> At 90 days
- <sup>3</sup> Includes +3% for moisture

#### Promenade Classic 40mm Masonry Paver Range



Autumn Blend





Pewter















Heritage Red

Other colours available on request

Limestone

Note: If you require specific or improved product specifications please contact your Sales Representative

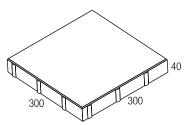
DISCLAIMER. The information presented herein is supplied in good faith and to the best of our knowledge was correct at the time of preparation. No responsibility can be accepted by Midland Brick Company Pty Ltd, its staff or its agents for any errors or omissions. Users are advised to make their own determination as to the suitability of this information in relation to their particular purposes and specific circumstances. Since the information contained in this document may be applied under conditions beyond our control, no responsibility can be accepted by Midland Brick Company Pty Ltd, its staff or its agents for any loss or damage caused by any person acting or refraining from action as a result of this information.



A BORAL COMPANY

MASONRY PAVER

# Donnybrook Promenade Classic 40mm





Product Information	
Work Size (mm)	300 x 300 x 40
Dimensional Category	DPA2
CMAA Shape Category	Type C
Approximate Dry Unit Weight (kg)	7.6
Approximate No. per m <sup>2</sup>	11.1
No. Per Pack	224
Nominal Pack Weight (kg) <sup>3</sup>	1753
Breaking Load (kN) <sup>1</sup>	>5
Mean Abrasion Index (V <sub>a</sub> ) <sup>2</sup>	<12
Slip Resistance Category	P5
Cold Water Absorption (%)	<5
Coefficient of Contraction (mm/m)	<0.8
Durability Class	General Purpose
Potential to Effloresce	Slight
Liability to Lime Pitting	Nil
Solar Absorption Rating	Medium to Dark

This technical information represents average properties obtained from productions runs. If specific results are required, samples should be taken from current production runs. AS/NZS 4456 and 4586 are used as applicable. Durability classifications are based on product knowledge under local (Perth) climatic conditions. Colours are indicative only. Information subject to change without notice.

- <sup>1</sup> At 28 days
- <sup>2</sup> At 90 days
- <sup>3</sup> Includes +3% for moisture

#### Promenade Classic 40mm Masonry Paver Range



Autumn Blend









Steel Grey









Other colours available on request



Red Limestone

Note: If you require specific or improved product specifications please contact your Sales Representative

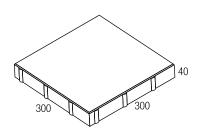
DISCLAIMER. The information presented herein is supplied in good faith and to the best of our knowledge was correct at the time of preparation. No responsibility can be accepted by Midland Brick Company Pty Ltd, its staff or its agents for any errors or omissions. Users are advised to make their own determination as to the suitability of this information in relation to their particular purposes and specific circumstances. Since the information contained in this document may be applied under conditions beyond our control, no responsibility can be accepted by Midland Brick Company Pty Ltd, its staff or its agents for any loss or damage caused by any person acting or refraining from action as a result of this information.



A BORAL COMPANY

**MASONRY PAVER** 

### **Golden Sand** Promenade Classic 40mm





Product Information	
Work Size (mm)	300 x 300 x 40
Dimensional Category	DPA2
CMAA Shape Category	Type C
Approximate Dry Unit Weight (kg)	7.6
Approximate No. per m <sup>2</sup>	11.1
No. Per Pack	224
Nominal Pack Weight (kg) <sup>3</sup>	1753
Breaking Load (kN) <sup>1</sup>	>5
Mean Abrasion Index (V <sub>a</sub> ) <sup>2</sup>	<12
Slip Resistance Category	P5
Cold Water Absorption (%)	<5
Coefficient of Contraction (mm/m)	<0.8
Durability Class	General Purpose
Potential to Effloresce	Slight
Liability to Lime Pitting	Nil
Solar Absorption Rating	Light

This technical information represents average properties obtained from productions runs. If specific results are required, samples should be taken from current production runs. AS/NZS 4456 and 4586 are used as applicable. Durability classifications are based on product knowledge under local (Perth) climatic conditions. Colours are indicative only. Information subject to change without notice.

- <sup>1</sup> At 28 days
- <sup>2</sup> At 90 days
- <sup>3</sup> Includes +3% for moisture

#### Promenade Classic 40mm Masonry Paver Range
























Limestone

Pewter Steel Grey Other colours available on request Note: If you require specific or improved product specifications please contact your Sales Representative

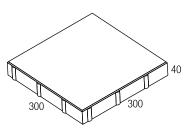
DISCLAIMER. The information presented herein is supplied in good faith and to the best of our knowledge was correct at the time of preparation. No responsibility can be accepted by Midland

Brick Company Pty Ltd, its staff or its agents for any errors or omissions. Users are advised to make their own determination as to the suitability of this information in relation to their particular purposes and specific circumstances. Since the information contained in this document may be applied under conditions beyond our control, no responsibility can be accepted by Midland Brick Company Pty Ltd, its staff or its agents for any loss or damage caused by any person acting or refraining from action as a result of this information.



MASONRY PAVER

### Heritage Red Promenade Classic 40mm





Product Information	
Work Size (mm)	300 x 300 x 40
Dimensional Category	DPA2
CMAA Shape Category	Type C
Approximate Dry Unit Weight (kg)	7.7
Approximate No. per m <sup>2</sup>	11.1
No. Per Pack	224
Nominal Pack Weight (kg) <sup>3</sup>	1777
Breaking Load (kN) <sup>1</sup>	>5
Mean Abrasion Index (V <sub>a</sub> ) <sup>2</sup>	<12
Slip Resistance Category	P5
Cold Water Absorption (%)	<5
Coefficient of Contraction (mm/m)	<0.8
Durability Class	General Purpose
Potential to Effloresce	Slight
Liability to Lime Pitting	Nil
Solar Absorption Rating	Dark

This technical information represents average properties obtained from productions runs. If specific results are required, samples should be taken from current production runs. AS/NZS 4456 and 4586 are used as applicable. Durability classifications are based on product knowledge under local (Perth) climatic conditions. Colours are indicative only. Information subject to change without notice.

- 1 At 28 days
- <sup>2</sup> At 90 days
- <sup>3</sup> Includes +3% for moisture

#### Promenade Classic 40mm Masonry Paver Range





















Other colours available on request



Limestone

Note: If you require specific or improved product specifications please contact your Sales Representative

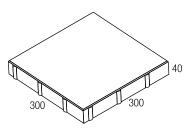
DISCLAIMER. The information presented herein is supplied in good faith and to the best of our knowledge was correct at the time of preparation. No responsibility can be accepted by Midland Brick Company Pty Ltd, its staff or its agents for any errors or omissions. Users are advised to make their own determination as to the suitability of this information in relation to their particular purposes and specific circumstances. Since the information contained in this document may be applied under conditions beyond our control, no responsibility can be accepted by Midland Brick Company Pty Ltd, its staff or its agents for any loss or damage caused by any person acting or refraining from action as a result of this information.



A BORAL COMPANY

**MASONRY PAVER** 

# Limestone Promenade Classic 40mm





Product Information	
Work Size (mm)	300 x 300 x 40
Dimensional Category	DPA2
CMAA Shape Category	Type C
Approximate Dry Unit Weight (kg)	7.8
Approximate No. per m²	11.1
No. Per Pack	224
Nominal Pack Weight (kg) <sup>3</sup>	1800
Breaking Load (kN) <sup>1</sup>	>5
Mean Abrasion Index (V <sub>a</sub> ) <sup>2</sup>	<12
Slip Resistance Category	P5
Cold Water Absorption (%)	<5
Coefficient of Contraction (mm/m)	<0.8
Durability Class	General Purpose
Potential to Effloresce	Nil to Slight
Liability to Lime Pitting	Nil
Solar Absorption Rating	Light

This technical information represents average properties obtained from productions runs. If specific results are required, samples should be taken from current production runs. AS/NZS 4456 and 4586 are used as applicable. Durability classifications are based on product knowledge under local (Perth) climatic conditions. Colours are indicative only. Information subject to change without notice.

- <sup>1</sup> At 28 days
- <sup>2</sup> At 90 days
- <sup>3</sup> Includes +3% for moisture

#### Promenade Classic 40mm Masonry Paver Range






















Other colours available on request



Limestone

Morocco Pewter Steel Grey

Note: If you require specific or improved product specifications please contact your Sales Representative

DISCLAIMER. The information presented herein is supplied in good faith and to the best of our knowledge was correct at the time of preparation. No responsibility can be accepted by Midland

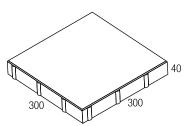
DISCLAIMER. The information presented herein is supplied in good faith and to the best of our knowledge was correct at the time of preparation. No responsibility can be accepted by Midland Brick Company Pty Ltd, its staff or its agents for any errors or omissions. Users are advised to make their own determination as to the suitability of this information in relation to their particular purposes and specific circumstances. Since the information contained in this document may be applied under conditions beyond our control, no responsibility can be accepted by Midland Brick Company Pty Ltd, its staff or its agents for any loss or damage caused by any person acting or refraining from action as a result of this information.



A BORAL COMPANY

**MASONRY PAVER** 

### Morocco Promenade Classic 40mm





Product Information	
Work Size (mm)	300 x 300 x 40
Dimensional Category	DPA2
CMAA Shape Category	Type C
Approximate Dry Unit Weight (kg)	7.6
Approximate No. per m <sup>2</sup>	11.1
No. Per Pack	224
Nominal Pack Weight (kg) <sup>3</sup>	1753
Breaking Load (kN) <sup>1</sup>	>5
Mean Abrasion Index (V <sub>a</sub> ) <sup>2</sup>	<12
Slip Resistance Category	P5
Cold Water Absorption (%)	<5
Coefficient of Contraction (mm/m)	<0.8
Durability Class	General Purpose
Potential to Effloresce	Slight
Liability to Lime Pitting	Nil
Solar Absorption Rating	Dark

This technical information represents average properties obtained from productions runs. If specific results are required, samples should be taken from current production runs. AS/NZS 4456 and 4586 are used as applicable. Durability classifications are based on product knowledge under local (Perth) climatic conditions. Colours are indicative only. Information subject to change without notice.

#### Promenade Classic 40mm Masonry Paver Range




Autumn Blend



















Limestone

Morocco Pewter Steel Grey Other colours available on request

Brick Company Pty Ltd, its staff or its agents for any loss or damage caused by any person acting or refraining from action as a result of this information.

Note: If you require specific or improved product specifications please contact your Sales Representative

DISCLAIMER. The information presented herein is supplied in good faith and to the best of our knowledge was correct at the time of preparation. No responsibility can be accepted by Midland Brick Company Pty Ltd, its staff or its agents for any errors or omissions. Users are advised to make their own determination as to the suitability of this information in relation to their particular purposes and specific circumstances. Since the information contained in this document may be applied under conditions beyond our control, no responsibility can be accepted by Midland

<sup>&</sup>lt;sup>1</sup> At 28 days

<sup>&</sup>lt;sup>2</sup> At 90 days

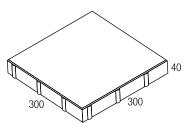
<sup>&</sup>lt;sup>3</sup> Includes +3% for moisture



A BORAL COMPANY

**MASONRY PAVER** 

# Pewter Promenade Classic 40mm





Product Information	
Work Size (mm)	300 x 300 x 40
Dimensional Category	DPA2
CMAA Shape Category	Туре С
Approximate Dry Unit Weight (kg)	7.6
Approximate No. per m <sup>2</sup>	11.1
No. Per Pack	224
Nominal Pack Weight (kg) <sup>3</sup>	1753
Breaking Load (kN) <sup>1</sup>	>5
Mean Abrasion Index (V <sub>a</sub> ) <sup>2</sup>	<12
Slip Resistance Category	P5
Cold Water Absorption (%)	<5
Coefficient of Contraction (mm/m)	<0.8
Durability Class	General Purpose
Potential to Effloresce	Slight
Liability to Lime Pitting	Nil
Solar Absorption Rating	Medium

This technical information represents average properties obtained from productions runs. If specific results are required, samples should be taken from current production runs. AS/NZS 4456 and 4586 are used as applicable. Durability classifications are based on product knowledge under local (Perth) climatic conditions. Colours are indicative only. Information subject to change without notice.

- <sup>1</sup> At 28 days
- <sup>2</sup> At 90 days
- <sup>3</sup> Includes +3% for moisture

#### Promenade Classic 40mm Masonry Paver Range














Brick Company Pty Ltd, its staff or its agents for any loss or damage caused by any person acting or refraining from action as a result of this information.









Other colours available on request



Limestone

Morocco Pewter Steel Grey


Note: If you require specific or improved product specifications please contact your Sales Representative

DISCLAIMER. The information presented herein is supplied in good faith and to the best of our knowledge was correct at the time of preparation. No responsibility can be accepted by Midland Brick Company Pty Ltd, its staff or its agents for any errors or omissions. Users are advised to make their own determination as to the suitability of this information in relation to their particular purposes and specific circumstances. Since the information contained in this document may be applied under conditions beyond our control, no responsibility can be accepted by Midland



MASONRY PAVER

### Steel Grey Promenade Classic 40mm





Product Information	
Work Size (mm)	300 x 300 x 40
Dimensional Category	DPA2
CMAA Shape Category	Type C
Approximate Dry Unit Weight (kg)	7.6
Approximate No. per m <sup>2</sup>	11.1
No. Per Pack	224
Nominal Pack Weight (kg) <sup>3</sup>	1753
Breaking Load (kN) <sup>1</sup>	>5
Mean Abrasion Index (V <sub>a</sub> ) <sup>2</sup>	<12
Slip Resistance Category	P5
Cold Water Absorption (%)	<5
Coefficient of Contraction (mm/m)	<0.8
Durability Class	General Purpose
Potential to Effloresce	Slight
Liability to Lime Pitting	Nil
Solar Absorption Rating	Medium to Dark

This technical information represents average properties obtained from productions runs. If specific results are required, samples should be taken from current production runs. AS/NZS 4456 and 4586 are used as applicable. Durability classifications are based on product knowledge under local (Perth) climatic conditions. Colours are indicative only. Information subject to change without notice.

- <sup>1</sup> At 28 days
- <sup>2</sup> At 90 days
- <sup>3</sup> Includes +3% for moisture


#### Promenade Classic 40mm Masonry Paver Range






















Steel Grey

Other colours available on request

Note: If you require specific or improved product specifications please contact your Sales Representative

DISCLAIMER. The information presented herein is supplied in good faith and to the best of our knowledge was correct at the time of preparation. No responsibility can be accepted by Midland Brick Company Pty Ltd, its staff or its agents for any errors or omissions. Users are advised to make their own determination as to the suitability of this information in relation to their particular purposes and specific circumstances. Since the information contained in this document may be applied under conditions beyond our control, no responsibility can be accepted by Midland Brick Company Pty Ltd, its staff or its agents for any loss or damage caused by any person acting or refraining from action as a result of this information.