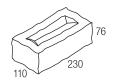
Product Data Sheet




A BORAL COMPANY

CLAY FACE BRICK

Sandalford Handmade Range





Product Information	Solid
Work Size (mm)	230 x 110 x 76
Dimensional Category	DW0
Approximate Unit Weight (kg)	3.0
Approximate No. per m ²	48.5
No. Per Pack	264
Pack Weight (kg) ¹	816
Characteristic Unconfined Compressive Strength (MPa) f'uc	>6
Cold Water Absorption (%)	<15
Coefficient of Expansion (mm/m)	<0.8
Durability Class	Exposure Grade - Marine
Initial Rate of Absorption (kg/m²/min)	<3.2
Potential to Effloresce	Nil
Liability to Lime Pitting	Nil-Slight
Core Percentage	-
Solar Absorption Rating	Dark
Fire Resistance – Insulation (minutes)	90


This technical information represents average properties obtained from production runs. If specific results are required, samples should be taken from current production runs. AS/NZS 4456 and 4586 are used as applicable. Durability classifications are based on product knowledge under local (Perth) climatic condition. Colours are indicative only. Information subject to change without notice.

¹Includes +3% moisture

Handmade Range - Clay Face Bricks









Caversham

Helena Vale

Sandalford

Woodbridge

Note: If you require specific or improved product specificiations please contact your Sales Representative.

DISCLAIMER.Theinformationpresentedhereinissuppliedingoodfaithandtothebestofourknowledgewascorrectatthetimeofpreparation.NoresponsibilitycanbeacceptedbyMidlandBrick CompanyPtyLtd,itsstafforitsagentsforanyerrorsoromissions.Usersareadvisedtomaketheirowndeterminationastothesuitabilityofthisinformationinrelationtotheirparticularpurposes and specific circumstances. Since the information contained in this document may be applied under conditions beyond our control, no responsibility can be accepted by Midland Brick CompanyPty Ltd, its staff or its agents for any loss or damage caused by any person acting or refraining from action as a result of this information.